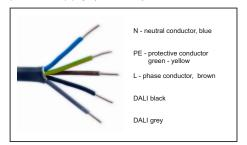


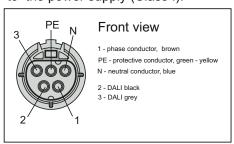
1. Unpack the luminaire.



4. Connect the 5 core cable to the power supply (Class I.).



7. Connect the 5 pin connector Gesis to the power supply (Class I).



10. If there is on the luminaire mask the label 'lighting direction' is affixed install the luminaire in the direction indicated.



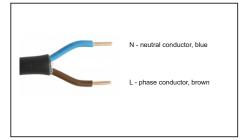
11. Lock it with two screws.
Recommended tightening torque 10Nm



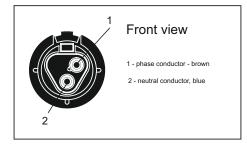
2. Prepare the luminaire for the instalation.



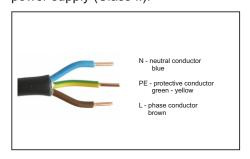
5. Connect the 2 core cable to the power supply (Class II.).



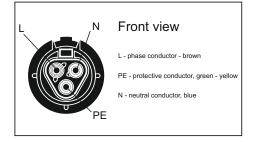
8. Connect the 2 pin connector Gesis to the power supply (Class II.).



3. Connect the 3 core cable to the power supply (Class I.).



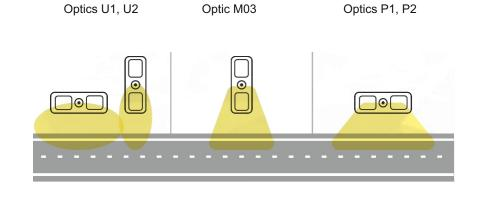
6. Connect the 3 pin connector Gesis to the power supply (Class I.).



9. Fix the luminaire on the post.



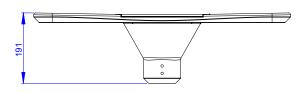
Direction of radiation and orientation of the luminaire to the road.



www.el-lumen.cz str. 1 v 06/2023



 $Aw = 0.047 \text{ m}^2$ 



 $Aw = 0.047 \text{ m}^2$ 





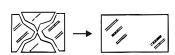
- Recomended installation height up to 6 meters.
- If the external flexible cable or cord of this luminaire is damaged, it shall be exclusively replaced by the manufacturer or his service agent or a similar qualified person in order to avoid a hazard.
- The light sources in this luminaire is only replaceable by the manufacturer or their technicians or a qualified person.
- Caution, risk of electric shock



- Do not look directly or with optical aids into the light source RG1 d > 0,5 m  $\,$ 



- This luminaire operates at mains voltage 220-240V, 50-60 Hz.
- -Any modification to this luminaire is forbidden.
- Replace any cracked protective shield.



## Cleaning:

clean the luminaire with the standard detergents. DO NOT use any abrasive detergents or solvents.

Instalation and maintainance:

can provide only a person with an electrical qualification.

ELEKTRO-LUMEN, s. r. o.

Hranická 505 753 61 Hranice IV - Drahotuše

Česká republika

**Telefon:** +420 581 699 411 **Fax:** +420 581 699 419 **E-mail:** el-lumen@el-lumen.cz

Web: www.el-lumen.cz



The company reserves the right to change technical data and printing errors. Copyright © ELEKTRO-LUMEN, s. r. o.